Taiwan CDC

2022-2023 Influenza Season

Week 47, Nov 20 - Nov 26, 2022

Synopsis

The number of medical visits for ILI was decreasing.

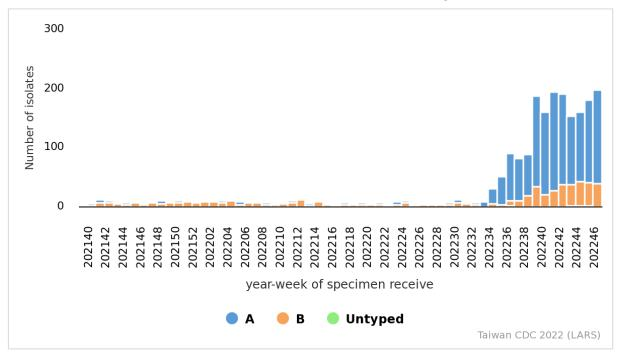
- Influenza virus activity persisted in community. A/H3N2 was predominant type among influenza virus isolates during the past four weeks.
- The number of medical visits for influenza-like illness (ILI) was decreasing during recent weeks, but was still higher than the same period of previous flu season.
- There were 10 influenza cases with severe complications (9 H3N2 and 1 H1N1) since October 1, 2022, and three of them were fatal.

Laboratory Surveillance¹

Laboratory Automated Reporting System (LARS)

The number of influenza-positive specimens was similar in recent weeks. During the past four weeks, the proportions of influenza A and influenza B positive specimens were 77% and 23% respectively.

Trend of influenza-positive specimens according to LARS



¹ In terms of the surveillance systems in Taiwan, please see: Jian, S. W., Chen, C. M., Lee, C. Y., & Liu, D. P. (2017). Real-Time Surveillance of Infectious Diseases: Taiwan's Experience. Health security, 15(2), 144-153.

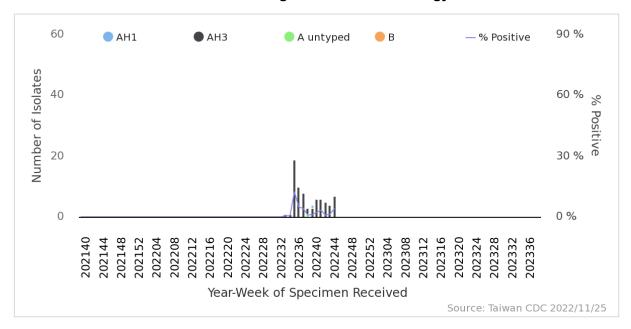


疫情通報及關懷專線: (1922 http://www.cdc.gov.tw

Contracted Virology Laboratories Surveillance

The proportion of influenza-positive specimens was 4.0% during week 45, 2022. During the past four weeks (week 42 to week 45, 2022), A/H3N2 was predominant type among influenza virus isolates. Weekly virus data are available at https://nidss.cdc.gov.tw/.

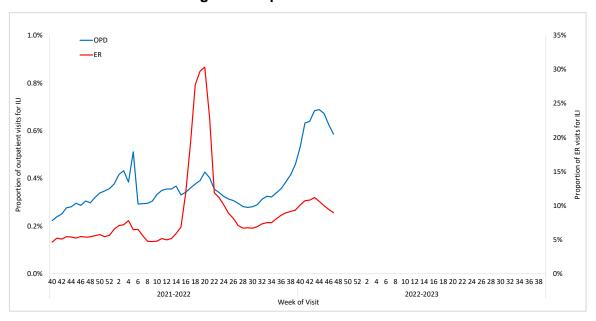
Influenza isolates according to Contracted Virology Laboratories



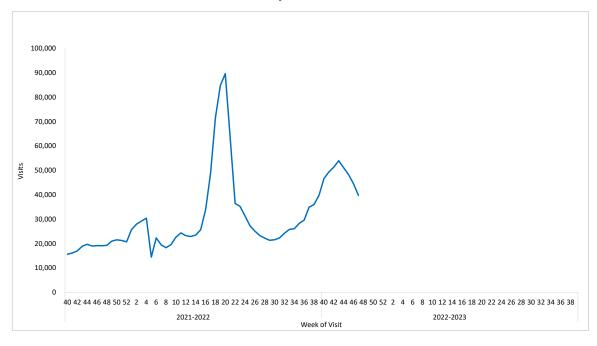
Influenza-like Illness (ILI) Surveillance

During week 47, the proportions of ILI visits were 0.6% and 9.0% for the outpatient and ER visits, respectively. The total number of visits for ILI in outpatient and ER was 39,747 and continued decreasing during recent weeks, but was still higher than the same period of previous flu season.

Percentages of outpatient and ER visits for ILI



Total number of outpatient and ER visits for ILI



Influenza Case with Severe Complications

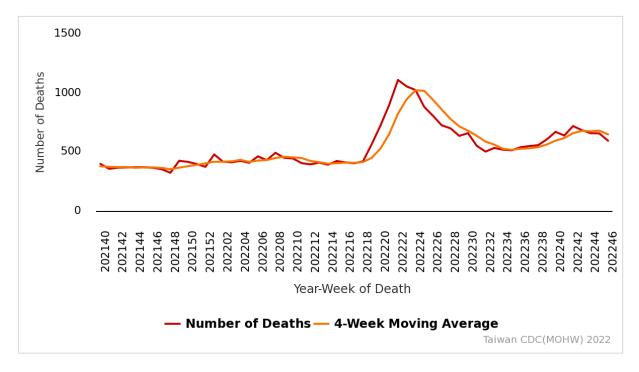
There were six newly confirmed influenza cases with severe complications (H3N2). A total of 10 influenza cases with severe complications (9 H3N2 and 1 H1N1) were confirmed since October 1, 2022, and three of them (H3N2) were fatal.

Incidence of influenza cases with severe complications and mortality rate October 1, 2022, to November 27, 2022

Age Group	Cases	Deaths	Cumulative incidence per 100,000 population	Cumulative mortality per 100,000 population
< 3 y	1	0	0	0
3-6 y	0	0	0	0
7-18 y	2	0	0	0
19-24 y	0	0	0	0
25-49 y	1	0	0	0
50-64 y	1	0	0	0
65 +	5	3	0.13	0.08
Total	10	3	0.04	0.01

Pneumonia and Influenza (P&I) Mortality Surveillance

Based on the Internet System for Death Reporting (ISDR)² data, the number of deaths attributed to pneumonia and influenza (P&I) remained the same in recent weeks. The proportion of deaths attributed to P&I for adults aged 65 and older was the highest among the three age groups (0-49, 50-64, and 65+). Weekly P&I data are available at https://nidss.cdc.gov.tw/.



² Medical institutions are required to report any mortality case to the Ministry of Health and Welfare (MOHW) within 7 days after a death certificate is issued through the Internet System for Death Reporting (ISDR). Either the immediate cause of death or the underlying cause of death was used to identify P&I death cases. Only those with keyword texts containing 'pneumonia', 'influenza' or 'common cold' were counted as a P&I death.



疫情通報及關懷專線: (1922 http://www.cdc.gov.tw